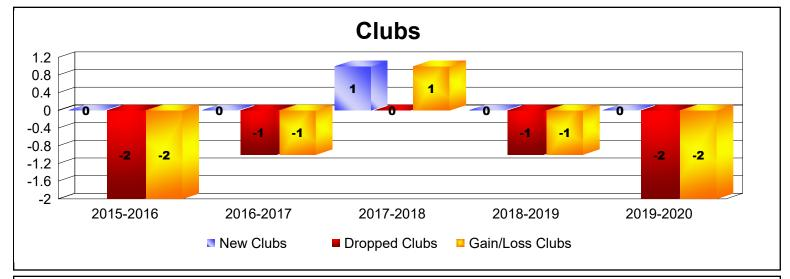
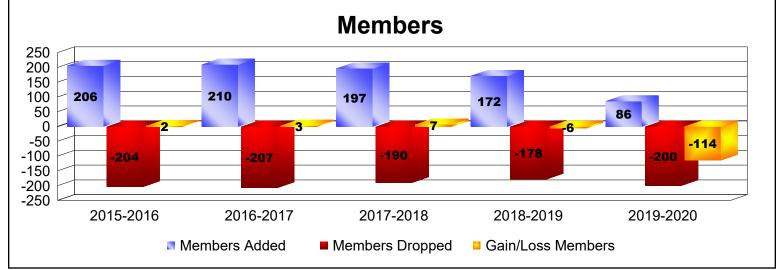
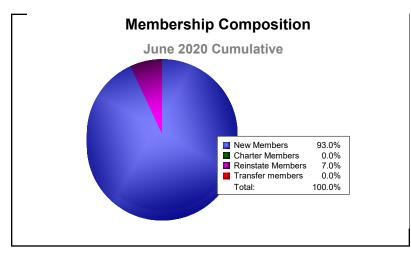
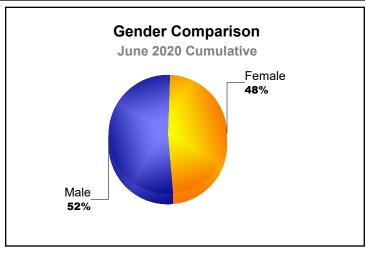
District LD 9 As of June 2020 Cumulative

Year	New Clubs	Dropped Clubs	Gain/ Loss Clubs	New Members	Charter Members	Reinstate Members	Transfer Members	Total Member Added	Total Members Dropped	Gain/ Loss Members
2015-2016	0	-2	-2	178	4	17	7	206	-204	2
2016-2017	0	-1	-1	204	1	3	2	210	-207	3
2017-2018	1	0	1	157	28	6	6	197	-190	7
2018-2019	0	-1	-1	165	1	2	4	172	-178	-6
2019-2020	0	-2	-2	80	0	6	0	86	-200	-114
Average	0	-1	-1	157	7	7	4	174	-196	-22









MBR0065 Page 1 of 1 7/7/2020 3:39:01AM